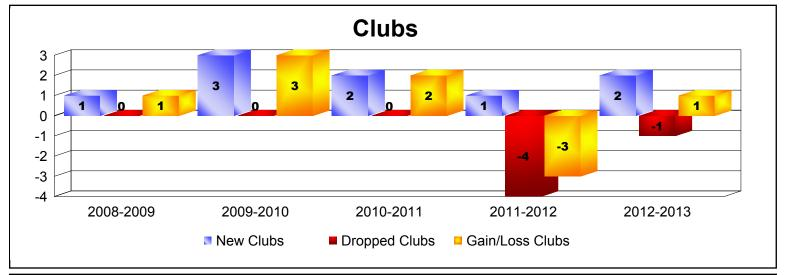
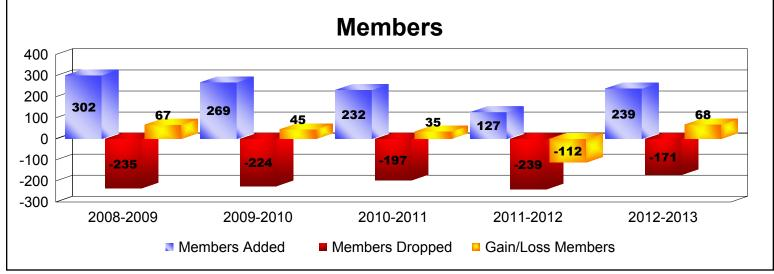
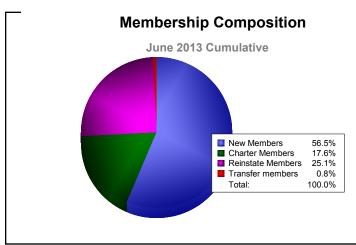
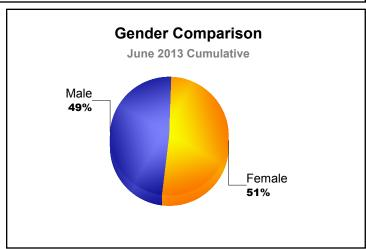
District G 1 As of June 2013 Cumulative

Year	New Clubs	Dropped Clubs	Gain/ Loss Clubs	New Members	Charter Members	Reinstate Members	Transfer Members	Total Member Added	Total Members Dropped	Gain/ Loss Members
2008-2009	1	0	1	213	36	53	0	302	-235	67
2009-2010	3	0	3	111	62	96	0	269	-224	45
2010-2011	2	0	2	135	46	51	0	232	-197	35
2011-2012	1	-4	-3	106	20	1	0	127	-239	-112
2012-2013	2	-1	1	135	42	60	2	239	-171	68
Average	2	-1	1	140	41	52	0	234	-213	21









MBR0065 Page 1 of 1 9/12/2013 11:21:41AM